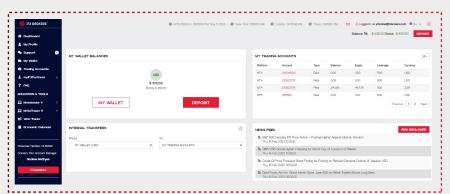
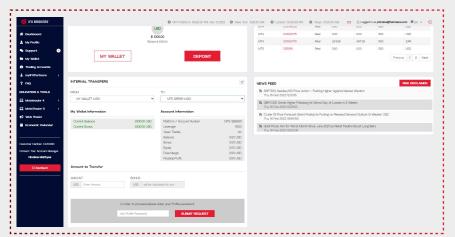
## How do I

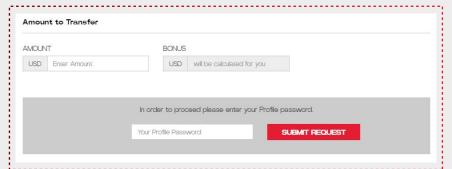
## transfer my funds to and from my wallet



1. LOG IN to your client portal.



- 2. The INTERNAL TRANSFER
  OPTION is displayed as follow
  where you are able to transfer your
  funds to and from your wallet.
- **3.** Choose where you want to transfer the funds from.



4. Enter the AMOUNT.



**5.** Enter profile **PASSWORD** to process transaction.

To ensure the security of your account, we employ anti-flood intelligence software for our internal transfer system. If you process an internal transfer for the same amount within a short period of time, the system will temporarily suspend the option from your account. If you experience any issues due to this suspension, please send a high priority ticket to our support desk for assistance.

